

Search for an Asset Preventive Maintenance Schedule Inquiry — Criteria

Overview

The Maintenance and Utilization (M&U) module Asset Preventive Maintenance Schedule Inquiry process provides the ability to search for Preventive Maintenance Schedules that have been configured for a particular Asset Id.

Navigation

Inquiries > Maintenance > Asset Prvn Maint Sch > Asset Prvn Maint Sched Inquiry Search Criteria page

Procedures

Search for an Asset Preventive Maintenance Schedule Inquiry — Criteria

One or more of the Search Criteria fields can be entered to isolate the results. By default, all results are displayed. Selecting at any point of this procedure returns all fields to the default "All" setting.

1. In the Search Criteria box, choose which available field to use in the search.



1

2. Choose which Available Field(s) to use in the search.



A. The first Available Field(s) option (MAINT ACTIVITY NAME) automatically populates and is not editable.



Adding another Available Field

automatically populates an additional search cri-

Note



Select to modify the fields used in the inquiry. The Fields Selection page opens.

- 3. Choose which Operands to use in the search.
 - **A.** Use to select the first Operands.
- 4. Choose which Search Value(s) to use in the search.
 - **A.** Use to select the first Search Value.

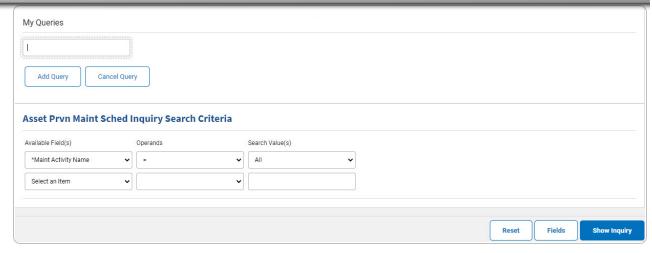
Remove an Available Field Row

- a. Use to select desired Available Field.
- b. Select Remove Filter Category . The desired row is removed.
- 5. Select show inquiry . The **Asset Preventive Maintenance Schedule Inquiry Results** page appears.

Add a My Queries Inquiry

1. Select New Query . The page refreshes, and My Queries changes from a drop-down field to a text field.





- 2. Enter the Query Name in the field provided. This is a 90 alphanumeric character field.
- 3. Select Add Query . The Query and the information entered in the Search Criteria grid are added to My Queries. Select to disregard the Query.

Select Fields . The Asset Preventive Maintenance Schedule Inquiry — Select Fields page appears.

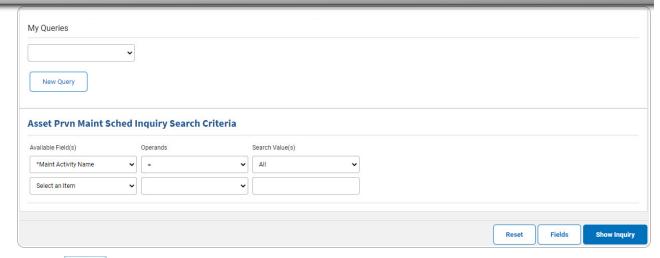
4. OR

Select Show Inquiry - Results page appears.

Select a My Queries Inquiry

1. Use to select the desired saved query. The page refreshes, and the selected query information appears in the search criteria grid.





Select Fields . The Asset Preventive Maintenance Schedule Inquiry — Select Fields page appears.

2. OR

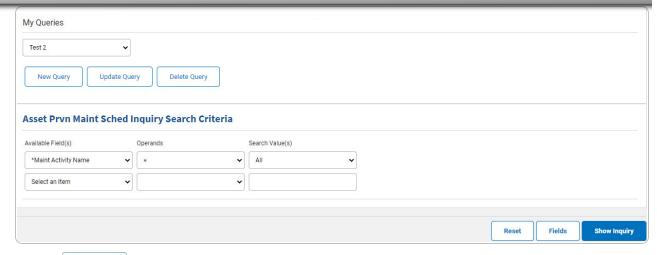
Select Show Inquiry - Results page appears.

The Asset Preventive Maintenance Schedule Inquiry - Results

Update a My Queries Inquiry

1. Use to select the desired saved query. The page refreshes, the search criteria fields change, and New Query is joined by Update Query and Delete Query. The selected query information appears in the search criteria grid.





2. Select Update Query . The query information is updated.

Select Fields. The Asset Preventive Maintenance Schedule Inquiry — Select Fields page appears.

3. OR

Select Show inquiry — Results page appears.

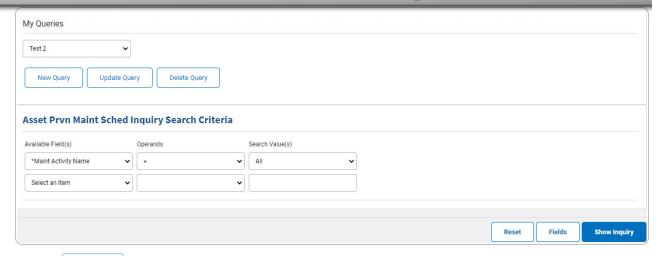
The Asset Preventive Maintenance Schedule Inquiry — Results

Delete a My Queries Inquiry

1. Use to select the desired saved query. The page refreshes, and led to select the desired by and led to select the desired saved query information appears in the search criteria grid.

5





2. Select Delete Query . The query information is removed.

Revise the Fields for the Inquiry

Select Fields . The **Asset Preventive Maintenance Schedule Inquiry** — **Select Fields** page appears.





Search for Asset Preventive Maintenance Schedule Inquiry — Results

Navigation

Inquiries > Maintenance > ASSET PRVN MAINT SCH > Search Criteria > Show Inquiry > Asset Preventive Maintenance Schedule Inquiry Search Results page

Procedures

Note

Export the Asset Preventive Maintenance Schedule Inquiry Results

Selecting at any point of this procedure removes all revisions and closes the page. **Bold** numbered steps are required.

1. Select to choose the print format (Excel, PDF, or Word). The procedure leaves the application based on the selection made.



To reach the optional fields, refer to the Asset Preventive Maintenance Schedule Inquiry — Field Selection page.

2. Select Select . The Asset Preventive Maintenance Schedule Inquiry — Criteria page appears.



Search the Results

- 1. Select the empty field Find | Next |
- 2. Enter the characters or words to search. *Entries are not case sensitive*.
- 3. Select Find to search for the entry. *The entry appears highlighted in the file.*
- 4. Select Next to find the next matching value. This feature is available if multiple results are found.

View the Asset Preventive Maintenance Schedule Detail

Select the desired Asset Preventive Maintenance Schedule row. *The Asset Preventive Maintenance Inquiry — Basic Detail* page appears.







Select Fields for the Asset Preventive Maintenance Schedule Inquiry

Navigation

Inquiries > Maintenance > ASSET PRVN MAINT SCH > Search Criteria > Fields > ASSET PRVN MAINT SCHED Inquiry Fields Selection page

Procedures

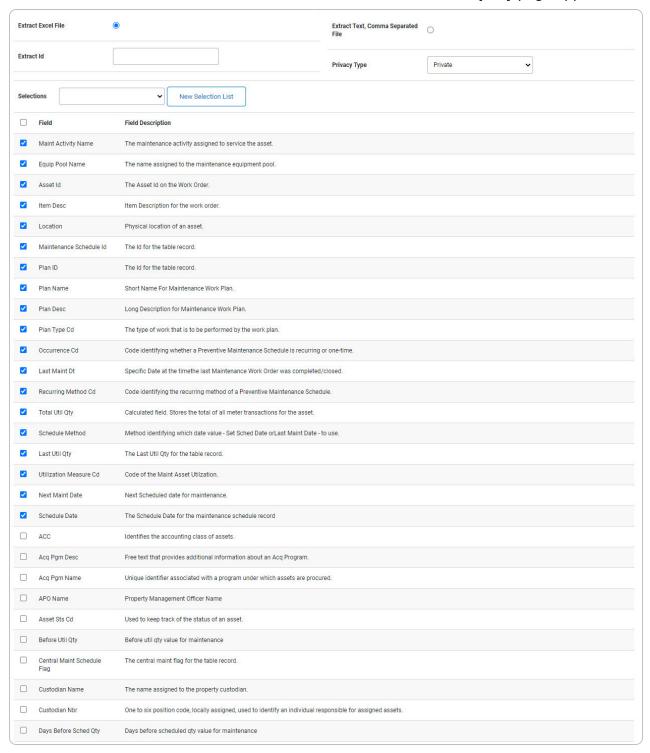
Choose the Extracted Inquiry File Details

Selecting at any point of this procedure removes all revisions and closes the page, whereas selecting returns all fields to the default "All" setting.





1. Select . The Asset Preventive Maintenance Schedule Inquiry page appears.







DOD Serial Nbr	Used to identify a particular serially managed asset. This field is also used for USA Registration Number.
Equip Grp Cd	Code that indicates the category group that the equipment belongs to.
Frequency Cd	How frequent the asset is serviced - i.e daily, weekly, monthly, yearly
Include Weekend	The Include Weekend for the maintenance schedule record.
Interval	The Interval for the table record.
LIN/TAMCN	Line Item Number / Table of Authorized Material Control Number is a number assigned to items contained in authorization documents and designates a family of Stock Numbers.
Maint Acty Desc	The description of the maintenance activity.
Maint Loc	The maintenance location assigned to the asset.
Maint Team Desc	The description of the Maintenance Team associated with the Asset Preventative Maintenance Schedule.
Maint Team Id	The Id of the Maintenance Team associated with the Asset Preventative Maintenance Schedule.
Mfr Model Nbr	The specific number assigned to identify the make/model of an asset.
Mfr Name	The full name of a specific manufacturer.
Mfr Part Nbr	Number used to record the make or model of a specific piece of equipment.
Next Util Qty	Next scheduled utilization value for maintenance
Not In Use	The Not In Use for the maintenance schedule record.
Owning UIC	The Owning UIC for an Asset Preventative Maintenance Schedule
Priority Cd	Maintenance Priority Code.
Sched Effective Dt	The Sched Effective Dt for the maintenance schedule record.
Serial Nbr	Used to identify a particular serially managed asset. This field is also used for USA Registration Number. Also used to identify Real Property Assets.
Stock Nbr	Number assigned to each like asset of supply purchased, stocked or distributed within the Federal government. For turn-in of assets, if valid Stock Number not available, use FSC and description.
Suspend Until Dt	The Suspend Until Dt for the table record.
Suspend Util Qty	The Suspend Util Qty for the maintenance schedule record.
Type Dsg Desc	Free text that provides additional information about the Type Dsg Name.
Type Dsg Group Cd	Code that indicates the type designate group code.
Type Dsg Name	A unique name referred to as Type Designation that identifies the asset type, usage, purpose, and variant within an Acquisition Program Type Designation Name.
UII	Unique Item Identifier. Marking for a qualifying item with a permanent 2-dimensional data matrix.
Util Qty Frequency	The Util Qty Frequency for the table record.
Util Svc Life	Indicates how long an asset is expected to last, in terms of the Util Measure, before being fully depreciated.
Vehicle Grp Cd	The unique value in the lookup table which stores the code assigned to the associated display description
Vehicle Type Cd	Code that identifies the vehicles type.
	Cancel Reset Submit Show Inquiry

2. Choose the desired file type:

• Click \(\sigma\) to select Extract Excel File. The extracted file on the **View Inquiry Extract** page is an .XLS file.





OR

Click to select Extract Text, Comma Separated File. *The extracted file on the* **View Inquiry Extract** page is a .CSV file.

- 3. Enter an unique identifier in the Extract ID field provided. This adds the identifier to the link on the **View Inquiry Extract** page, and does not change the file name.
- 4. Use to select the Privacy Type.

Add a Selection List

1. Select New Selection List . The page refreshes, and Selections changes from a drop-down field to a text field.



Selecting Cancel Selection at any time from this point of the procedure removes all revisions and returns My Selections to a drop-down field.

2. Select Add Selection List . The page refreshes, and the selected list is added. Add Selection List is replaced by Update Selection List and Delete Selection List .

Select for small volumes of data. The **Asset Prevent Maintenance Schedule**Inquiry — Results page appears.

OR

3.

Select for large volumes of data. The Asset Prevent Maintenance Schedule Inquiry Transaction Status page appears.

12



Use a Predetermined Field Selection List

1. Use to display the Selection List.



Select show inquiry for small volumes of data. The **Asset Prevent Maintenance Schedule Inquiry** — **Results** page appears.

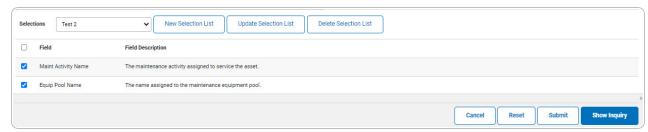
2. **OR**

Select for large volumes of data. The Asset Prevent Maintenance Schedule Inquiry Transaction Status page appears.



Update a Selection List

1. Use to select the desired Selection List. *The page refreshes, the search criteria fields change, and*New Selection List is joined by Update Selection List and Delete Selection List.

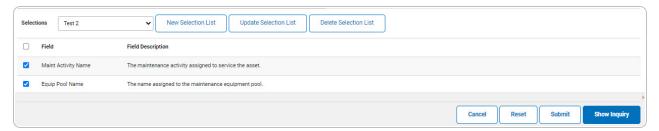


- 2. Select Update Selection List . The page refreshes.
 - Select for small volumes of data. The **Asset Prevent Maintenance Schedule**Inquiry Results page appears.
- 3. **OR**

Select for large volumes of data. The Asset Prevent Maintenance Schedule Inquiry Transaction Status page appears.

Delete a Selection List

1. Use to select the desired Selection List. The page refreshes, the search criteria fields change, and New Selection List is joined by Update Selection List and Delete Selection List.



2. Select Delete Selection List . The page refreshes and the list is immediately deleted.



Modify the Fields Used for the Inquiry


Selecting at any point of this procedure removes all revisions and closes the page. **Bold** numbered steps are required.

One or more of the Search Criteria fields can be entered to isolate the results. By default, all results are displayed. Selecting at any point of this procedure returns all fields to the default "All" setting.





1. Select . The Asset Preventive Maintenance Schedule Inquiry page appears.





DOD Serial Nbr	Used to identify a particular serially managed asset. This field is also used for USA Registration Number.
Equip Grp Cd	Code that indicates the category group that the equipment belongs to.
Frequency Cd	How frequent the asset is serviced - i.e daily, weekly, monthly, yearly
Include Weekend	The Include Weekend for the maintenance schedule record.
Interval	The Interval for the table record.
LIN/TAMCN	Line Item Number / Table of Authorized Material Control Number is a number assigned to items contained in authorization documents and designates a family of Stock Numbers.
Maint Acty Desc	The description of the maintenance activity.
Maint Loc	The maintenance location assigned to the asset.
Maint Team Desc	The description of the Maintenance Team associated with the Asset Preventative Maintenance Schedule.
Maint Team Id	The Id of the Maintenance Team associated with the Asset Preventative Maintenance Schedule.
Mfr Model Nbr	The specific number assigned to identify the make/model of an asset.
Mfr Name	The full name of a specific manufacturer.
Mfr Part Nbr	Number used to record the make or model of a specific piece of equipment.
Next Util Qty	Next scheduled utilization value for maintenance
Not In Use	The Not In Use for the maintenance schedule record.
Owning UIC	The Owning UIC for an Asset Preventative Maintenance Schedule
Priority Cd	Maintenance Priority Code.
Sched Effective Dt	The Sched Effective Dt for the maintenance schedule record.
Serial Nbr	Used to identify a particular serially managed asset. This field is also used for USA Registration Number. Also used to identify Real Property Assets.
Stock Nbr	Number assigned to each like asset of supply purchased, stocked or distributed within the Federal government. For turn-in of assets, if valid Stock Number not available, use FSC and description.
Suspend Until Dt	The Suspend Until Dt for the table record.
Suspend Util Qty	The Suspend Util Qty for the maintenance schedule record.
Type Dsg Desc	Free text that provides additional information about the Type Dsg Name.
Type Dsg Group Cd	Code that indicates the type designate group code.
Type Dsg Name	A unique name referred to as Type Designation that identifies the asset type, usage, purpose, and variant within an Acquisition Program Type Designation Name.
UII	Unique Item Identifier. Marking for a qualifying item with a permanent 2-dimensional data matrix.
Util Qty Frequency	The Util Qty Frequency for the table record.
Util Svc Life	Indicates how long an asset is expected to last, in terms of the Util Measure, before being fully depreciated.
Vehicle Grp Cd	The unique value in the lookup table which stores the code assigned to the associated display description
Vehicle Type Cd	Code that identifies the vehicles type.
	Cancel Reset Submit Show Inquiry

2. Select the fields required for the inquiry. *The first 19 fields are automatically selected.*



Note



The number of fields selected determines the amount of data returned from the database. The more data returned, the longer the inquiry takes.

Select show inquiry for small volumes of data. The **Asset Prevent Maintenance Schedule**Inquiry — Results page appears.

OR

3.

Select for large volumes of data. The Asset Prevent Maintenance Schedule Inquiry Transaction Status page appears.



View the Asset Preventive Maintenance Schedule Inquiry Detail — Basic

Navigation

Inquiries > Maintenance > ASSET PRVN MAINT SCH > Search Criteria > Search Results > Inquiry Row hyperlink > Asset Preventive Maintenance Schedule Inquiry Detail — Basic page

Procedures

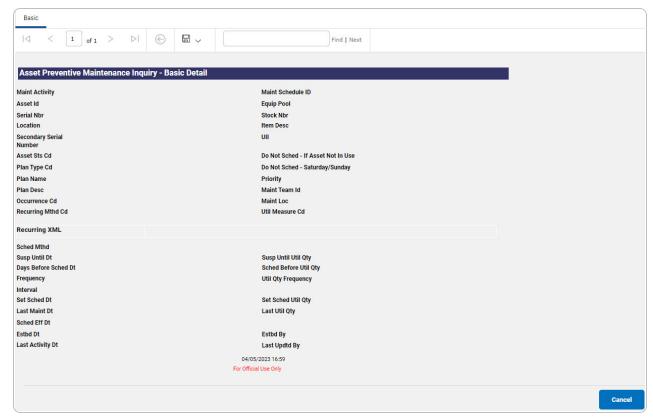
Export the Asset Preventive Maintenance Schedule Inquiry Detail — Basic

Selecting at any point of this procedure removes all revisions and closes the page. **Bold** numbered steps are required.





1. Verify the Basic Detail tab.



- 2. Select to choose the print format (Excel, PDF, or Word). The procedure leaves the application based on the selection made.
- 3. Follow the prompts provided by the computer.
- 4. Select Preventive Maintenance Schedule Inquiry Criteria page appears.

Search the Results

- 1. Select the empty field Find | Next
- 2. Enter the characters or words to search. Entries are not case sensitive.
- 3. Select Find to search for the entry. The entry appears highlighted in the file.
- 4. Select Next to find the next matching value. This feature is available if multiple results are found.

